AIRMAGNET



Presented By - SecNet Pty Ltd



WI-FI IS BECOMING MORE UBIQUITOUS



- Technology is still evolving
- Speeds are getting faster
- The industry relying more on Wi-Fi

MORE WIFI – MORE PROBLEMS

- Performance Challenges
 - Channel competition channel overlap, neighboring WLANs
 - Mixed environments vendors, devices and standards a/b/g/n/ac
 - Changing environment clients, network changes
 - Client-side challenges collision avoidance, roaming
- Security Challenges
 - Rogue access point and clients



INCREASED TROUBLE TICKETS?

- "The wireless sucks"
- "The internet is slow"
- "I can't connect to the wireless"
- "Something's wrong with the network"

TROUBLESHOOTING IS COMPLEX

- Involves more than Wi-Fi network packets
- Need to understand the channels and how they're allocated
- Non-Wi-Fi devices can also impact the system





ASKING THE RIGHT QUESTIONS

- How do you isolate the problem quickly?
- How do you rule out RF spectrum interference?
- How do you diagnose whether it's a wireless vs. wired problem?





INTRODUCING AIRCHECK G2





INTRODUCTION - AIRCHECK G2

- AirCheck G2 is handheld tool designed for the front-line technicians that are the first responders to the "Connection is bad" or the "Wi-Fi is down" call.
- The Aircheck G2 provides functionality for:
 - Troubleshooting Wi-Fi networks to quickly and easily isolate the rootcause.
 - Planning, validating and baselining WLAN connectivity and Ethernet services.



AIRCHECK G2 WIRELESS TESTER



NEW

- 802.11ac 3x3 Radio
- Link-Live Cloud Repository
- 5" Touch screen
- Simplified workflow
- NetScout Branding



AIRCHECK G2 DETAILS

ADDITIONAL FUNCTIONALITY:

- AutoTest
- Locate APs and Clients (ROGUES)
- Discovery of SSIDs, APs, clients, channels
- Connection tests for Wi-Fi and Ethernet
- AirCheck G2 Manager PC app





A 360 VIEW OF AIRCHECK G2

Front



Back



Left



Right





USING AIRCHECK G2

Top Troubleshooting Use Cases





COMMON WI-FI PROBLEMS

Most common Wi-Fi problems and why they occur

| Complaint | Common Cause | Examples |
|-------------------|---------------|--------------------------------------|
| No Wi-Fi Access | Coverage | Dead spots, failed APs or radios |
| Slow Wi-Fi | Connectivity | Wi-Fi or channel interference |
| Internet is down | Configuration | Authentication, services (DHCP, DNS) |
| Losing connection | Overloaded | Channel congestion, AP overlap |
| All of the above | Rogues | Unauthorized APs and clients |



FIRST THING FIRST - AUTOTEST

AutoTest provides answers to the most common problems that cause a Wi-Fi complain.





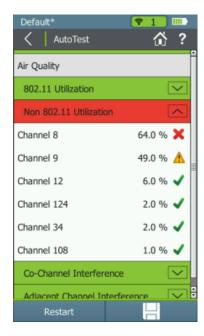




WI-FI IS JUST NOT WORKING WELL

"I can connect to the network but the network is slow" AirCheck G2 can quickly determine whether there are any Air Quality problems.

- 802.11 Utilization
- Non 802.11 Utilization
- Channel interference

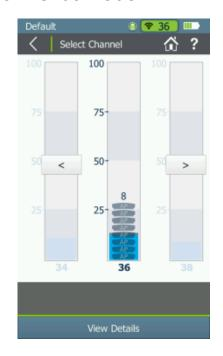




OVER UTILIZED CHANNELS

"I keep getting kicked off the wireless network"
AirCheck G2 provides quick access to channel utilization:

- 2.4 GHz and 5 GHz channels
- Number of APs per channel
- Number of clients per channel





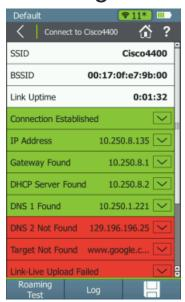


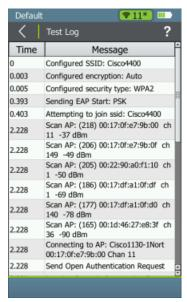
CANNOT CONNECT TO NETWORK

"I can connect to Wi-Fi but internet is down"

AirCheck G2 can quickly determine misconfigured services:

- Authentication
- DHCP, DNS
- Ping test
- Speed test
- Signal/Noise/SNR





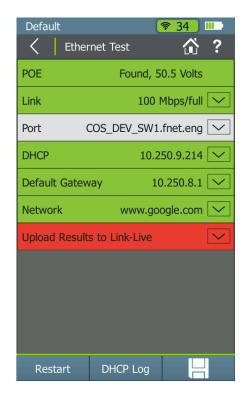


VALIDATING ETHERNET CONNECTIVITY

It's not the Wi-Fi, or is it?

AirCheck G2 Ethernet Test

- Is there enough power reaching the AP?
- Can the port itself provide basic networking services?





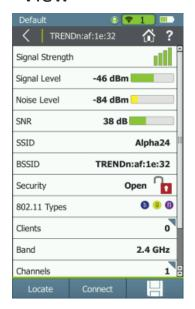
UNAUTHORIZED ACCESS

There is a pirate on the ship!

Detect



View



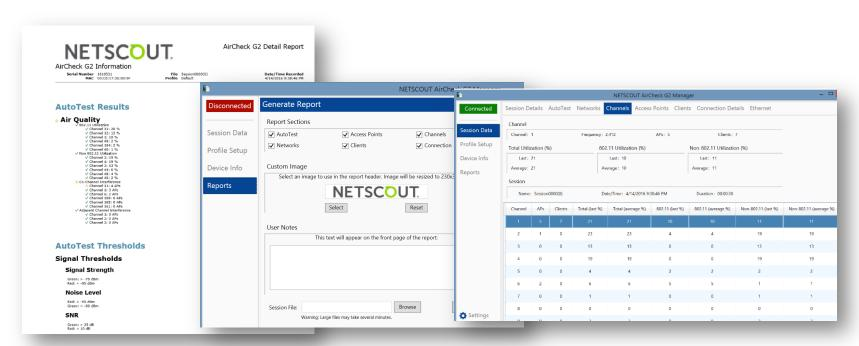
Locate





AIRCHECK G2 MANAGER

Customized reports, View sessions details, Manager AirCheck





MANAGER AIRCHECK REMOTELY

Full remote connectivity to AirCheck G2 with VNC

- Requires Ethernet and IP connectivity
- Full AirCheck functionality

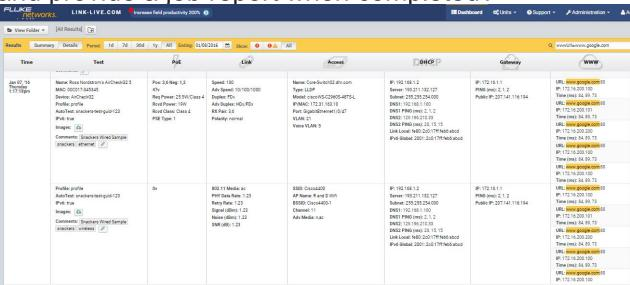




LINK-LIVE CLOUD REPOSITORY

We have 250 APs to test across multiple sites, how do we track

progress and provide a job report when completed?





WHY AIRCHECK G2

- Easy to sell customers "Get It"
- Easy to use with intuitive workflow and large touchscreen
- Reduces the complexity of wireless troubleshooting
- Cloud Enabled Centralized Repository
- AND
 - 802.11ac handheld tool
 - Large touchscreen
 - Future proofing with USB expansion





WHY AIRCHECK G2

- Easy to use with intuitive workflow and large touchscreen
- Reduces the complexity of wireless troubleshooting
- Cloud Enabled Centralized Repository
- AND
 - 802.11ac handheld tool
 - Large touchscreen
 - Future proofing with USB expansion





THANK YOU



NETSCOUT.COM

